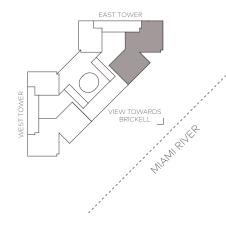


UNIT A2 4 bedrooms 5 bathrooms

5,433ft² / 505m² 435ft² / 40m² Interior: Terrace: 5,868ft² / 545m² Total:

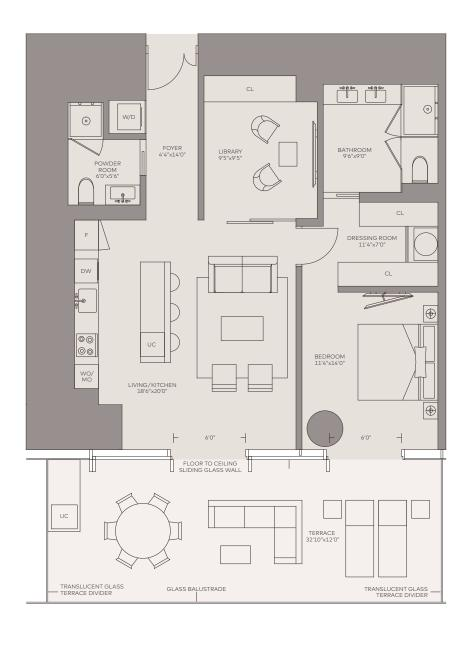
BRICKELL



- Private elevator landings
- · 10-to-12-foot-plus ceilings
- Expansive bay, river and city skyline views
- 12-foot deep glass enclosed outdoor living terraces
- · Open layouts with floor-to-ceiling glass
- · Honed stone flooring throughout
- Full slab stone finished Spa bathrooms with Dornbracht and TOTO fixtures
- · Walk-in rain showers and free-floating bathtubs

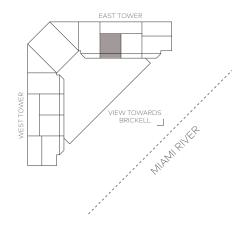
- Dressing rooms with European finishes
- European kitchen cabinetry with stone countertops
- · Top-of-the-line Miele and Gaggenau appli-
- · Vertically vented exhausts
- · Pre-wired for smart technology, designer illumination and A/V
- · Custom heavy gauge doors and hardware
- · Designated Art Wall with task lighting
- Multi-zone climate control integrated with smart-home technology





UNIT F1 1 bedroom 1.5 bathroom

Interior: 1,095ft² / 102m² Terrace: 395ft² / 37m² Total: 1,490ft² / 138m²



- Private elevator landings
- · 10-to-12-foot-plus ceilings
- Expansive bay, river and city skyline views
- 12-foot deep glass enclosed outdoor living terraces
- Open layouts with floor-to-ceiling glass walls
- · Honed stone flooring throughout
- Full slab stone finished Spa bathrooms with Dornbracht and TOTO fixtures
- Walk-in rain showers and free-floating bathtubs

- Dressing rooms with European finishes
- European kitchen cabinetry with stone countertops
- Top-of-the-line Miele and Gaggenau appliances
- · Vertically vented exhausts
- Pre-wired for smart technology, designer illumination and A/V
- · Custom heavy gauge doors and hardware
- · Designated Art Wall with task lighting
- Multi-zone climate control integrated with smart-home technology

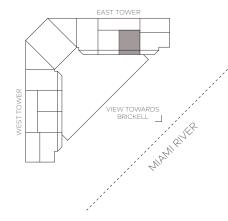






UNIT F2 1 bedroom 1.5 bathroom

Interior: 1,095ft² / 102m² Terrace: 395ft² / 37m² Total: 1,490ft² / 138m²

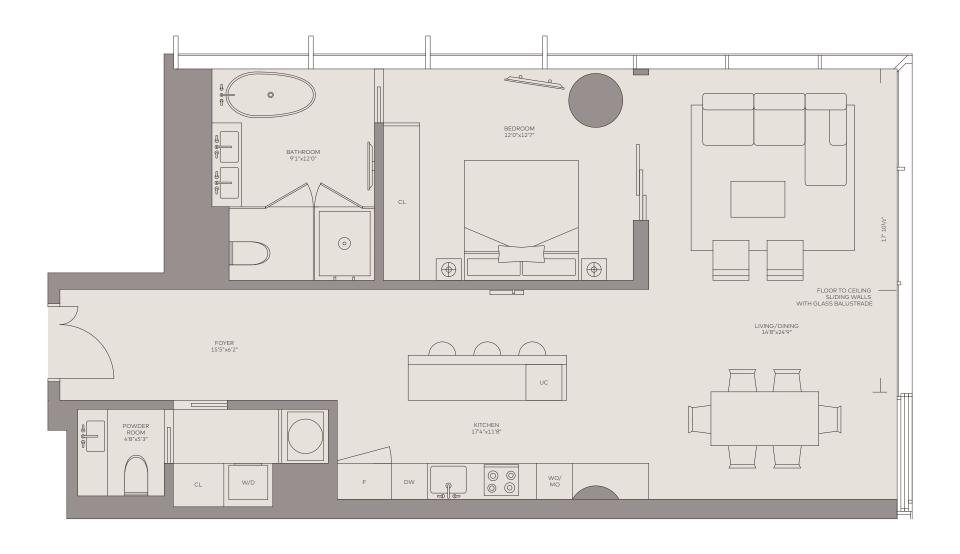


- Private elevator landings
- · 10-to-12-foot-plus ceilings
- Expansive bay, river and city skyline views
- 12-foot deep glass enclosed outdoor living terraces
- Open layouts with floor-to-ceiling glass walls
- · Honed stone flooring throughout
- Full slab stone finished Spa bathrooms with Dornbracht and TOTO fixtures
- Walk-in rain showers and free-floating bathtubs

- Dressing rooms with European finishes
- European kitchen cabinetry with stone countertops
- Top-of-the-line Miele and Gaggenau appliances
- · Vertically vented exhausts
- Pre-wired for smart technology, designer illumination and A/V
- · Custom heavy gauge doors and hardware
- · Designated Art Wall with task lighting
- Multi-zone climate control integrated with smart-home technology

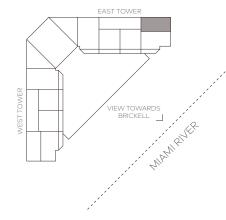
VIEW TOWARDS BRICKELL





UNIT F3 1 bedroom 1.5 bathroom

Total: 1,110ft² / 103m²



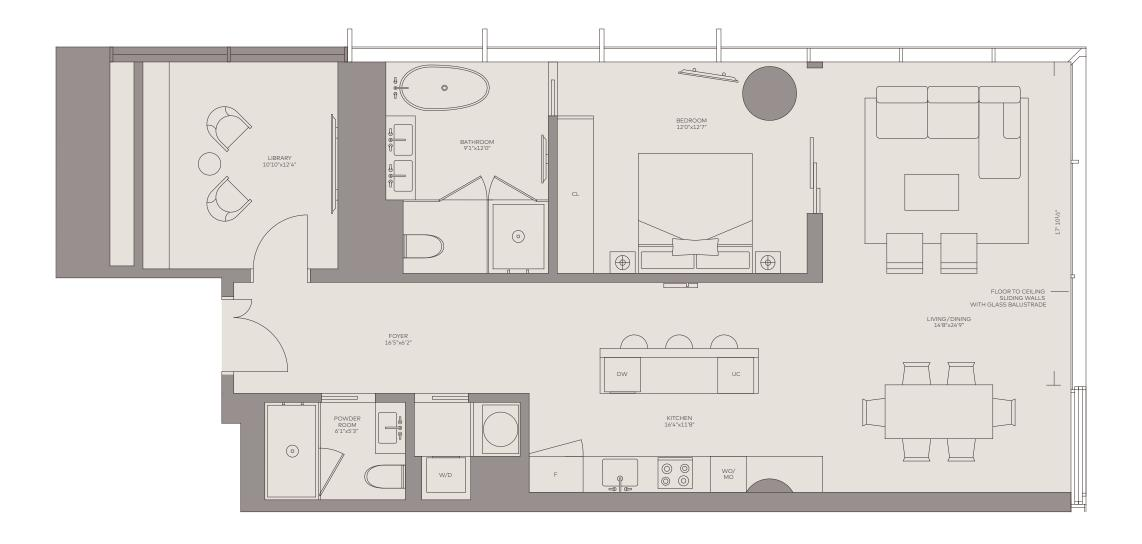
- Private elevator landings
- 10-to-12-foot-plus ceilings
- Expansive bay, river and city skyline views
- 12-foot deep glass enclosed outdoor living terraces
- Open layouts with floor-to-ceiling glass walls
- · Honed stone flooring throughout
- Full slab stone finished Spa bathrooms with Dornbracht and TOTO fixtures
- Walk-in rain showers and free-floating bathtubs

- Dressing rooms with European finishes
- European kitchen cabinetry with stone countertops
- Top-of-the-line Miele and Gaggenau appliances
- · Vertically vented exhausts
- Pre-wired for smart technology, designer illumination and A/V
- · Custom heavy gauge doors and hardware
- · Designated Art Wall with task lighting
- Multi-zone climate control integrated with smart-home technology



VIEW TOWARDS BISCAYNE BAY

VIEW TOWARDS BRICKELL

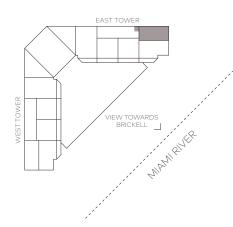


VIEW TOWARDS BISCAYNE BAY

VIEW TOWARDS BRICKELL

UNIT F3 A 1 bedroom 1.5 bathroom

Total: 1,254ft² / 117m²



- Private elevator landings
- 10-to-12-foot-plus ceilings
- Expansive bay, river and city skyline views
- 12-foot deep glass enclosed outdoor living terraces
- Open layouts with floor-to-ceiling glass walls
- · Honed stone flooring throughout
- Full slab stone finished Spa bathrooms with Dornbracht and TOTO fixtures
- Walk-in rain showers and free-floating bathtubs

- Dressing rooms with European finishes
- European kitchen cabinetry with stone countertops
- Top-of-the-line Miele and Gaggenau appliances
- · Vertically vented exhausts
- Pre-wired for smart technology, designer illumination and A/V
- Custom heavy gauge doors and hardware
- · Designated Art Wall with task lighting
- Multi-zone climate control integrated with smart-home technology

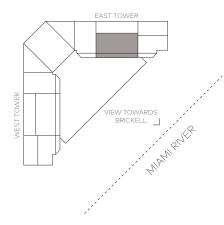




VIEW TOWARDS BRICKELL

UNIT E1 2 bedrooms 3 bathrooms

Interior: 2,187ft² / 203m² Terrace: 790ft² / 73m² Total: 2,977ft² / 277m²



- Private elevator landings
- · 10-to-12-foot-plus ceilings
- Expansive bay, river and city skyline views
- 12-foot deep glass enclosed outdoor living terraces
- Open layouts with floor-to-ceiling glass walls
- · Honed stone flooring throughout
- Full slab stone finished Spa bathrooms with Dornbracht and TOTO fixtures
- Walk-in rain showers and free-floating bathtubs

- Dressing rooms with European finishes
- European kitchen cabinetry with stone countertops
- Top-of-the-line Miele and Gaggenau appliances
- · Vertically vented exhausts
- Pre-wired for smart technology, designer illumination and A/V
- · Custom heavy gauge doors and hardware
- · Designated Art Wall with task lighting
- Multi-zone climate control integrated with smart-home technology



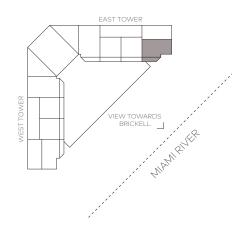


VIEW TOWARDS NESCAYNE BAY

VIEW TOWARDS BRICKELL

UNIT E2 2 bedrooms 2.5 bathrooms

Interior: 1,599ft² / 149m² Terrace: 372ft² / 35m² Total: 1,971ft² / 183m²



- Private elevator landings
- · 10-to-12-foot-plus ceilings
- Expansive bay, river and city skyline views
- 12-foot deep glass enclosed outdoor living terraces
- Open layouts with floor-to-ceiling glass walls
- · Honed stone flooring throughout
- Full slab stone finished Spa bathrooms with Dornbracht and TOTO fixtures
- Walk-in rain showers and free-floating bathtubs

- Dressing rooms with European finishes
- European kitchen cabinetry with stone countertops
- Top-of-the-line Miele and Gaggenau appliances
- · Vertically vented exhausts
- Pre-wired for smart technology, designer illumination and A/V
- · Custom heavy gauge doors and hardware
- · Designated Art Wall with task lighting
- Multi-zone climate control integrated with smart-home technology

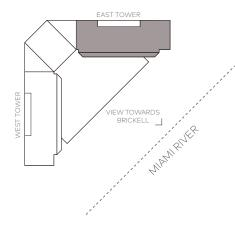


PENIHOUSE



UNIT A3 5 bedrooms 6 bathrooms

Interior: 7,033ft² / 653m² Terrace: 2,299ft² / 214m² Total: 9,332ft² / 867m²



- Private elevator landings
- · 10-to-12-foot-plus ceilings
- Expansive bay, river and city skyline views
- 12-foot deep glass enclosed outdoor living terraces
- Open layouts with floor-to-ceiling glass walls
- $\boldsymbol{\cdot}$ Honed stone flooring throughout
- Full slab stone finished Spa bathrooms with Dornbracht and TOTO fixtures
- Walk-in rain showers and free-floating bathtubs

- · Dressing rooms with European finishes
- European kitchen cabinetry with stone countertops
- Top-of-the-line Miele and Gaggenau appliances
- Vertically vented exhausts
- Pre-wired for smart technology, designer illumination and A/V
- · Custom heavy gauge doors and hardware
- · Designated Art Wall with task lighting
- Multi-zone climate control integrated with smart-home technology

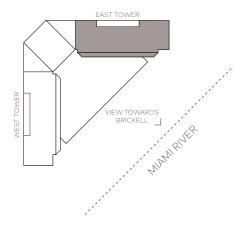


PENIHOUSE



UNIT A4 5 bedrooms 6 bathrooms

Interior: 7,658ft² / 711m² Terrace: 1,534ft² / 143m² Total: 9,192ft² / 854m²



- Private elevator landings
- · 10-to-12-foot-plus ceilings
- Expansive bay, river and city skyline views
- 12-foot deep glass enclosed outdoor living terraces
- Open layouts with floor-to-ceiling glass walls
- $\boldsymbol{\cdot}$ Honed stone flooring throughout
- Full slab stone finished Spa bathrooms with Dornbracht and TOTO fixtures
- Walk-in rain showers and free-floating bathtubs

- · Dressing rooms with European finishes
- European kitchen cabinetry with stone countertops
- Top-of-the-line Miele and Gaggenau appliances
- · Vertically vented exhausts
- Pre-wired for smart technology, designer illumination and A/V
- · Custom heavy gauge doors and hardware
- · Designated Art Wall with task lighting
- Multi-zone climate control integrated with smart-home technology

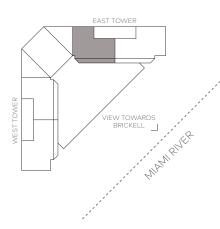




VIEW TOWARDS BRICKELL

UNIT B1 3 bedroom 3.5 bathroom

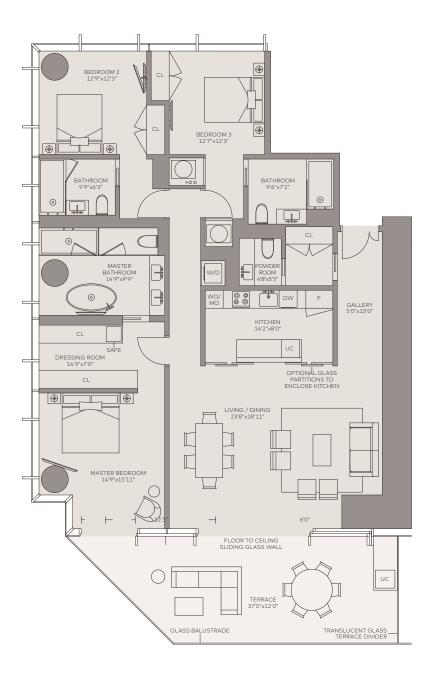
Interior: 3,078ft² / 286m² Terrace: 767ft² / 71m² Total: 3,845ft² / 357m²



- Private elevator landings
- · 10-to-12-foot-plus ceilings
- Expansive bay, river and city skyline views
- 12-foot deep glass enclosed outdoor living terraces
- Open layouts with floor-to-ceiling glass walls
- · Honed stone flooring throughout
- Full slab stone finished Spa bathrooms with Dornbracht and TOTO fixtures
- Walk-in rain showers and free-floating bathtubs

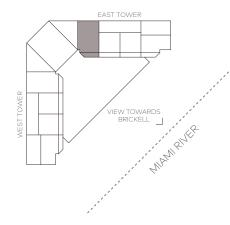
- Dressing rooms with European finishes
- European kitchen cabinetry with stone countertops
- Top-of-the-line Miele and Gaggenau appliances
- · Vertically vented exhausts
- Pre-wired for smart technology, designer illumination and A/V
- · Custom heavy gauge doors and hardware
- · Designated Art Wall with task lighting
- Multi-zone climate control integrated with smart-home technology





UNIT D1 3 bedroom 3.5 bathroom

Interior: 1,971ft² / 183m² Terrace: 372ft² / 35m² Total: 2,343ft² / 218m²

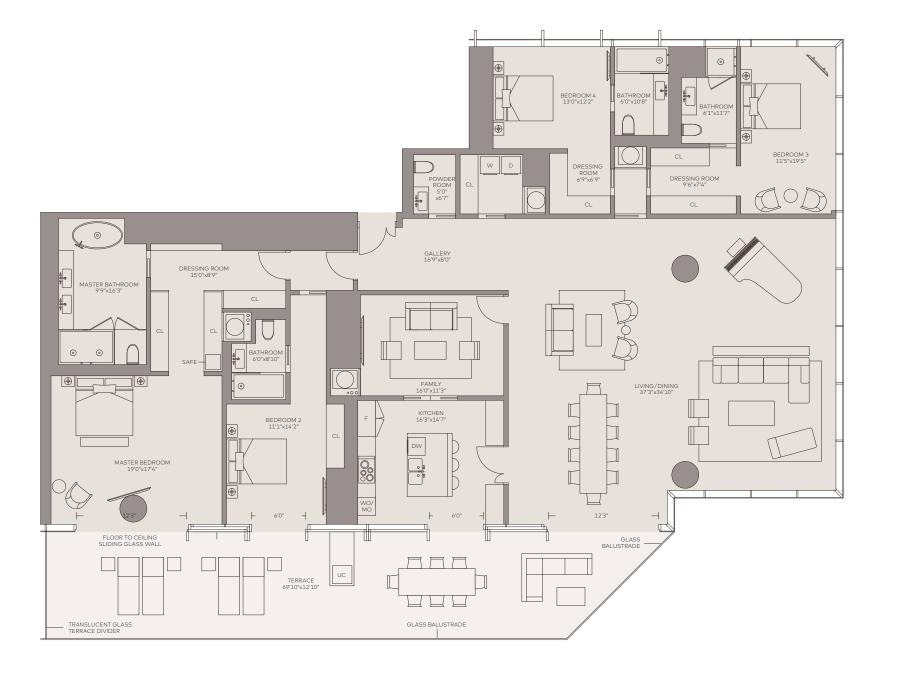


- Private elevator landings
- · 10-to-12-foot-plus ceilings
- Expansive bay, river and city skyline views
- 12-foot deep glass enclosed outdoor living terraces
- Open layouts with floor-to-ceiling glass walls
- · Honed stone flooring throughout
- Full slab stone finished Spa bathrooms with Dornbracht and TOTO fixtures
- Walk-in rain showers and free-floating bathtubs

- Dressing rooms with European finishes
- European kitchen cabinetry with stone countertops
- Top-of-the-line Miele and Gaggenau appliances
- · Vertically vented exhausts
- Pre-wired for smart technology, designer illumination and A/V
- · Custom heavy gauge doors and hardware
- · Designated Art Wall with task lighting
- Multi-zone climate control integrated with smart-home technology





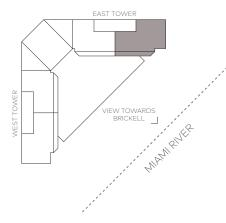


VIEW TOWARDS \
BISCAYNE BAY /

VIEW TOWARDS BRICKELL

UNIT B2 4 bedroom 4.5 bathroom

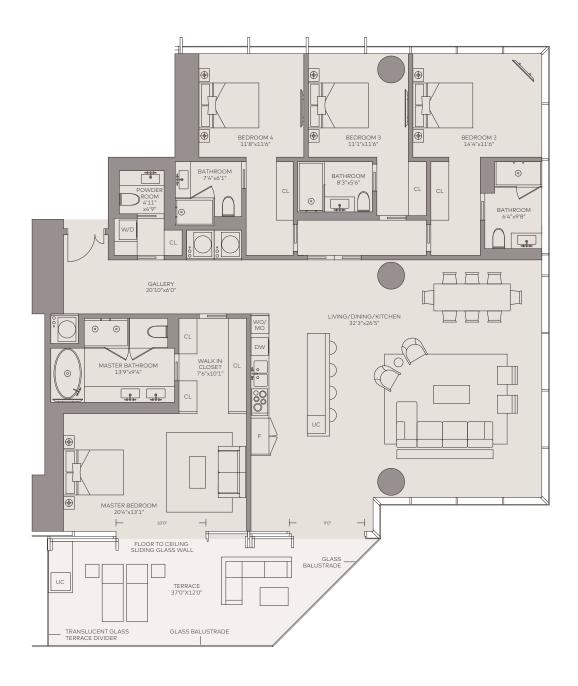
Interior: 3,820ft² / 355m² Terrace: 767ft² / 71m² Total: 4,587ft² / 426m²



- Private elevator landings
- · 10-to-12-foot-plus ceilings
- Expansive bay, river and city skyline views
- 12-foot deep glass enclosed outdoor living terraces
- Open layouts with floor-to-ceiling glass walls
- · Honed stone flooring throughout
- Full slab stone finished Spa bathrooms with Dornbracht and TOTO fixtures
- Walk-in rain showers and free-floating bathtubs

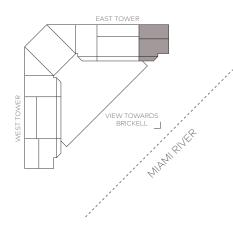
- Dressing rooms with European finishes
- European kitchen cabinetry with stone countertops
- Top-of-the-line Miele and Gaggenau appliances
- · Vertically vented exhausts
- Pre-wired for smart technology, designer illumination and A/V
- · Custom heavy gauge doors and hardware
- · Designated Art Wall with task lighting
- Multi-zone climate control integrated with smart-home technology





UNIT C1 4 bedroom 4.5 bathroom

Interior: 2,713ft² / 252m² Terrace: 372ft² / 35m² Total: 3,085ft² / 287m²



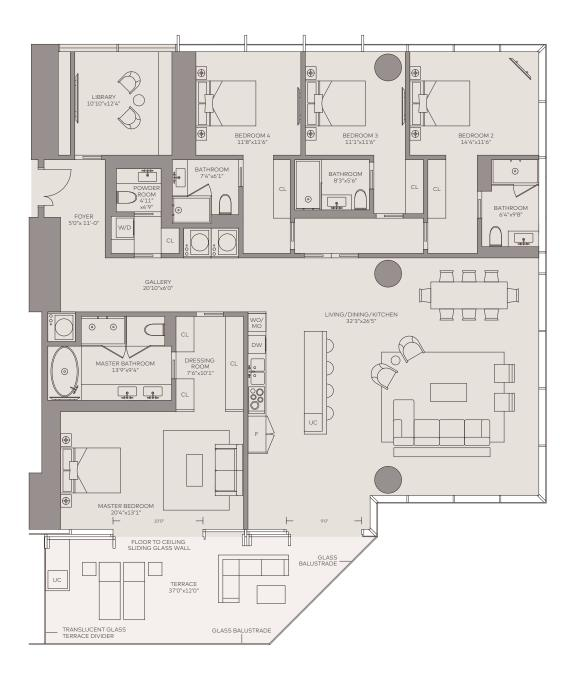
- Private elevator landings
- 10-to-12-foot-plus ceilings
- Expansive bay, river and city skyline views
- 12-foot deep glass enclosed outdoor living terraces
- Open layouts with floor-to-ceiling glass walls
- · Honed stone flooring throughout
- Full slab stone finished Spa bathrooms with Dornbracht and TOTO fixtures
- Walk-in rain showers and free-floating bathtubs

- Dressing rooms with European finishes
- European kitchen cabinetry with stone countertops
- Top-of-the-line Miele and Gaggenau appliances
- · Vertically vented exhausts
- Pre-wired for smart technology, designer illumination and A/V
- Custom heavy gauge doors and hardware
- · Designated Art Wall with task lighting
- Multi-zone climate control integrated with smart-home technology

VIEW TOWARDS > BISCAYNE BAY /

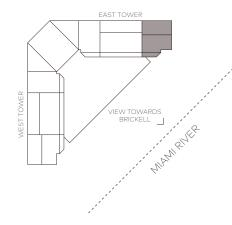
VIEW TOWARDS BRICKELL





UNIT C1A 4 bedroom 4.5 bathroom

Interior: 2,919ft² / 271m² Terrace: 372ft² / 35m² Total: 3,291ft² / 306m²



- Private elevator landings
- · 10-to-12-foot-plus ceilings
- Expansive bay, river and city skyline views
- 12-foot deep glass enclosed outdoor living terraces
- Open layouts with floor-to-ceiling glass walls
- · Honed stone flooring throughout
- Full slab stone finished Spa bathrooms with Dornbracht and TOTO fixtures
- Walk-in rain showers and free-floating bathtubs

- Dressing rooms with European finishes
- European kitchen cabinetry with stone countertops
- Top-of-the-line Miele and Gaggenau appliances
- · Vertically vented exhausts
- \cdot Pre-wired for smart technology, designer illumination and A/V
- Custom heavy gauge doors and hardware
- · Designated Art Wall with task lighting
- Multi-zone climate control integrated with smart-home technology

VIEW TOWARDS > BISCAYNE BAY /

VIEW TOWARDS BRICKELL

