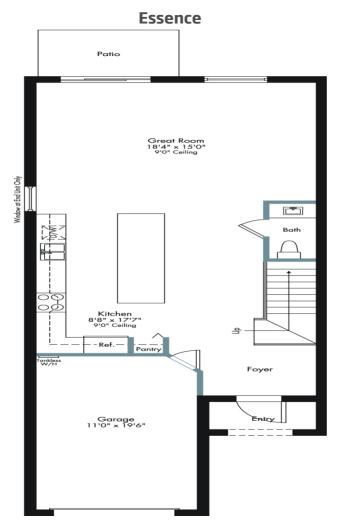
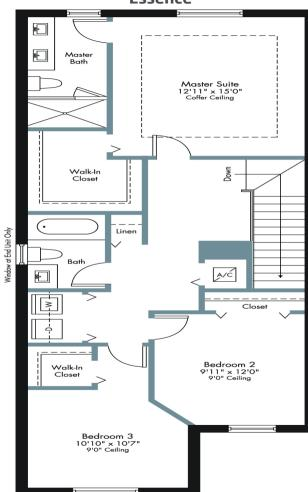
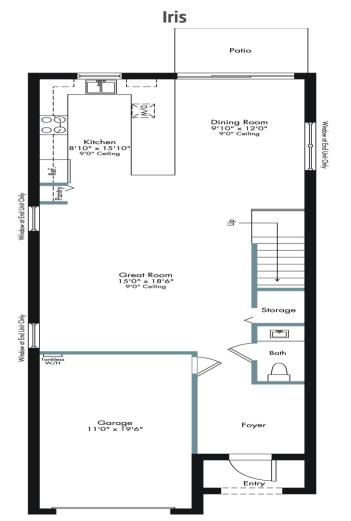


## **Bonsai** Master Bath Master Suite 12'8" x 15'5" Coffer Ceiling Laundry Room Walk-In Closet Window at End Unit Only Linen Bath A/Ć Closet Walk-In Closet Bedroom 2 10'0" x 11'6" 9'0" Ceiling Bedroom 3 10'10" x 11'9" 9'0" Ceiling

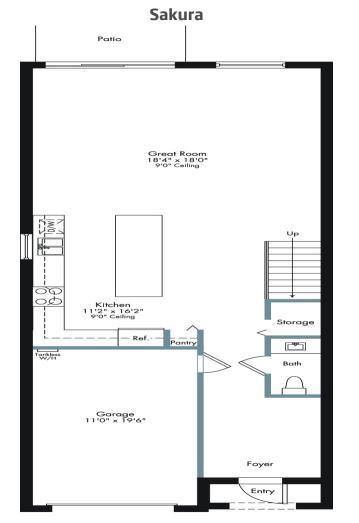


## Essence





Iris Sitting Area 9'7" x 5'5" 9'0" Ceiling Master Bath Master Suite 12'11" x 15'0" Coffer Ceiling Walk-In Closet A/C Bath 8-Down Bedroom 2 9'11" x 12'8" 9'0" Ceiling Bedroom 3 10'10" x 13'7" 9'0" Ceiling



## Sakura <del>-</del>8 Master Bath Master Suite 12'11" x 14'0" Coffer Ceiling Walk-In Closet Bedroom 2 9'3" x 10'0" 9'0" Ceiling A/Ć Closet \* Bath Closet Bath Bedroom 2 9'5" x 11'4" 9'0" Ceiling Closet Bedroom 3 10'10" × 10'7" 9'0" Ceiling